

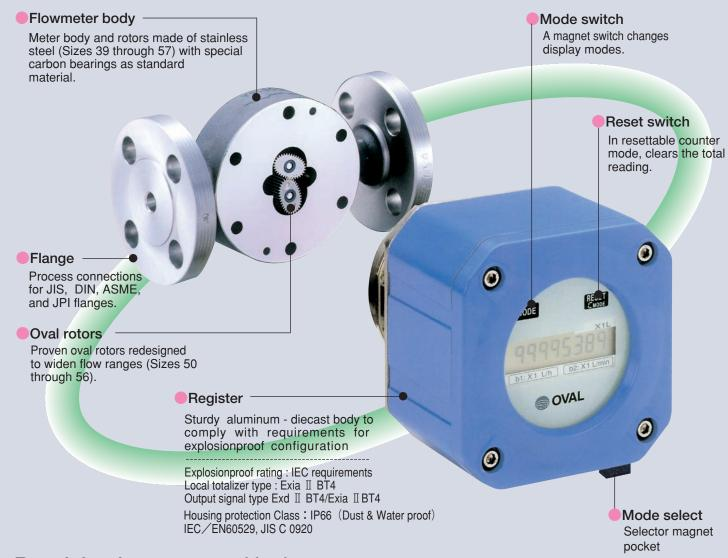
# Highly accurate, general-purpose PD flowmeter



# **ULTRA OVAL SERIES**



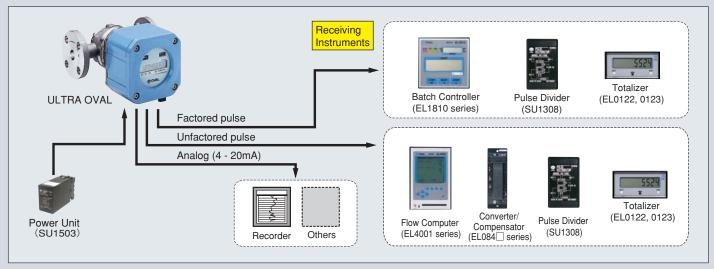
# Use the oval rotors, the heart of the OVAL flowmeters, field proven for accuracy and long life. A total of 17 models from Sizes 39 through 65 the line.



## Receiving Instruments Hookup

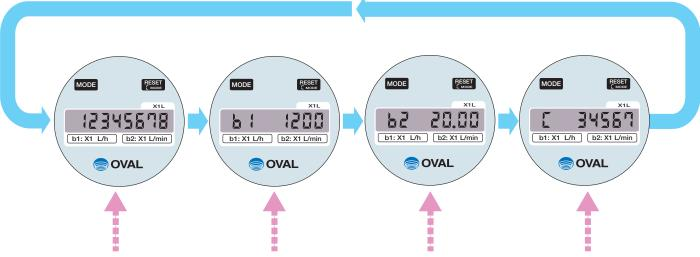
The ULTRA OVAL in standard configuration comes in 10 models, including battery powered LCD type (without remote output) and those with analog/pulse outputs.

The "Smart" type has two outputs-pulse and analog signal; communications are superimposed over the analog signal.



## LCD Counter Displays (standard ULTRA OVAL flowmeter)

Holding a selector magnet near the label "Mode" scrolls through available variables and parameters as shown below:



# ① Accumulated total flow

An accumulated total flow of 1234567.8L is shown here.

# 2 Instantaneous flowrate (b1)

With "b1" shown at left, the hourly flowrate appears. The display shows an hourly flowrate of 12000L/h here.

# ③ Instantaneous flowrate (b2)

With "b2" shown at left, the flowrate per minute appears.

The display shows a flowrate per minute of 200L/ min here.

#### 4 Resettable counter

With "C" shown at left, the display reads in the resettable total count mode. Holding the selector magnet near the label "RESET" resets the reading to zero, permitting the counter to restart from 0. However, irrespective of reset operation in this mode, the accumulated total count is retained. Here, the display shows, after a reset, a total flow of 3456.7L.

# **Meter Specifications**

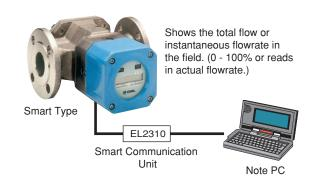
Item	Nom.Size	Accuracy	Flow range	Meter factor	Material		0	Max.operating	Max.operating	
Meter size	mm	Accuracy	m³/h ※1	mL/P ※2	Body	Rotor	Bearing	Connection	press. %3	press.range
39			0.2 to 12L/h	0.09838		Special carbon				St'd.:
41	10		1 to 60L/h	0.4896						-10 to +120°C
45			5 to 420L/h	1.2339				JIS or		-10 to +120 C
50	20	±0.5% • ±0.2% of R.D.	0.03 to 2	4.968	Stainless steel	Stainless steel	Special carbon steel • Ceramic	ASME/JPI	2.94MPa	Low temp: -60 to +60°C St'd.: -10 to +120°C High temp.or jacketed: 120 to 260°C
52	25		0.08 to 3.8	9.664						
53	25		0.15 to 6.4	17.513				Flange conection		
55	40		0.26 to 14	23.07						
56	50		0.6 to 24	37.33						
57	50		1.2 to 44	98.04						
28	50		2 to 50	135.16	Single case : Stainless steel	Single case : Carl	Single case : Carbon • Ceramic Double case : Carbon			
29	80		4 to 90	198.62					Single case: 1.96MPa	Single case −10 to +120°C
60	100		5 to 150	338.9						
31	100		10 to 230	629.5	Cast iron Cast		t iron			
31	150	±0.5% - ±0.2% of R.D.				Double case :		JIS or		
32	150 200		15 to 320	992.7		Cast iron		ASME/JPI	Double case:	Double case
02								Flange	9.51MPa	St'd. : -5 to +120°C
33	150 200		20 to 450	1490.7		Stainless steel Carbon	conection		High temp.or jacketed:	
- 00									I .	120 to 200°C
34	250		30 to 700	3250	Cast steel	Cast iron			4.51MPa	
65	300 350		50 to 1000	6423		Stainless steel			1.96MPa	

- %1. Accuracy of  $\pm 0.5\%$ , at 5mPa·s or over.
- ※2. Standard model. For models for high and low temperature service and jacketed models, see respective General Specification sheets.
- ※3. Different by a flange standard.

#### **Smart Series**

#### For more sophisticated processes with communication interface

In addition to reading the measurement information, the Smart Ultra OVAL, when combined with our Smart Communication Unit (EL2310) and a PC, simplifies access to available variables and parameters, such as instantaneous flowrate, span, and meter factor, as well as setup, diagnostics, and other operations for maintenance, from the instrument room located far from the field. What's more, using an optionally available multidrop feature, a maximum of 15 transmitters may be connected to the host computer over two-wire cables to streamline field wiring.





### Batch controller/register

Performs batch processes automatically! The latest batch counters for liquid service at the point of measurement

#### Features

- Top-of-the-line PD flowmeter, the ULTRA OVAL, is combined with batch control capability. When used in conjunction with an automatic ON/OFF valve, you can readily build a high price/performance local batch system.
- All pneumatic (the batch counter operates on a builtin battery.)
- You can choose between an LW74E that opens and closes the valve in a single step, or, for more precise batch processes, LW76E that opens and closes the valve in two steps.



#### Specifications

	LW74E	LW76E			
Valve control	Pneumatic single-	Pneumatic 2-step open/2-step shutoff			
vaive control	step open/shutoff	(May be single-step mode by initial setup.)			
Programming	Pushbuttons (6-digit LCD counter)				
Counter capacity (cum.)	8-digit total LCD counter				
Alarm	Low battery, overmeasurement, missing pulse (on LCD)				
Backup	Total flow, target batch setpoint (EEPROM retains them.)				
Configuration	Intrinsically safe explosionproof Exia II BT3, weathertight (IP65)				
Ambient temperature	-10 to +60°C				
Power	Dedicated lithium battery				
Fower	(Life 4 years approx. It depends on operating conditions.)				

# Auto Temperature Compensator Equipped ULTRA Register

ULTRA Register finds extensive use in transactions of petroleum products, or elsewhere where flow measurement under given reference temperature is required.

It converts the flow information of process material at the process temperature to that at the reference temperature. Can mount on any ULTRA OVAL flowmeters.

#### Specifications

Flowmeters	ULTRA OVAL, Meter sizes: 39 to 65				
Temp. Input	Platinum thermometer resistance(Pt-100 Ω)				
Temp. Range for Correction	-10 to +150℃				
Display	8-digit LCD				
Output	2 outputs selectable from various pulse/analog signals				
Calculation	Based on JIS K 2249 or JIS K 2240, and 3 α correction				
Conversion Accuracy	±0.1% or better				



#### Principle of Operation











www.icenta.co.uk ICENTA